

www.optifuse.com

(619) 593-5050

Application:

Wide variety of electronic equipment

Product Features:

Very low resistance. Very high hold current, Solid State,

Radial-leaded product ideal for up to 16V / 30V.

Operating temperatures up to 125°C

Operation Current: 500mA~15A

Maximum Voltage: 16V / 30V

Temperature Range: -40°C to 125°C

Agency Standards and Listings:







Electrical Characteristics (23°C)

| | | | | Typical | Resistance | istance Tolerance | | |
|-------------|--------------------|--------------------|-------------------------|----------------------|------------------------|-------------------|--------|--------|
| Part | Current | Current | To Trip | Current | Voltage | Power | RMIN | R1max |
| Number | I _H , A | I _T , A | at 5xI _H , S | I _{MAX} , A | V _{MAX} , Vdc | Pd, W | Ω | Ω |
| RS30HT-050 | 0.5 | 0.9 | 2.5 | 40 | 30 | 0.9 | 0.4800 | 1.1000 |
| RS30HT-070 | 0.7 | 1.4 | 3.2 | 40 | 30 | 1.4 | 0.3000 | 0.8000 |
| RS30HT-100 | 1.0 | 1.8 | 5.2 | 40 | 30 | 1.4 | 0.1800 | 0.4300 |
| RS16HT-200 | 2.0 | 3.8 | 3.0 | 100 | 16 | 1.4 | 0.0450 | 0.1100 |
| RS16HT-300 | 3.0 | 6.0 | 5.0 | 100 | 16 | 3.0 | 0.0330 | 0.0790 |
| RS16HT-400 | 4.0 | 7.0 | 5.0 | 100 | 16 | 3.3 | 0.0240 | 0.0600 |
| RS16HT-450 | 4.5 | 7.8 | 3.0 | 100 | 16 | 3.6 | 0.0220 | 0.0540 |
| RS16HT-550 | 5.5 | 10.0 | 6.0 | 100 | 16 | 3.5 | 0.0150 | 0.0370 |
| RS16HT-600 | 6.0 | 10.8 | 5.0 | 100 | 16 | 4.1 | 0.0130 | 0.0320 |
| RS16HT-650 | 6.5 | 12.0 | 5.5 | 100 | 16 | 4.3 | 0.0110 | 0.0260 |
| RS16HT-700 | 7.0 | 13.0 | 7.0 | 100 | 16 | 4.0 | 0.0100 | 0.0250 |
| RS16HT-750 | 7.5 | 13.1 | 7.0 | 100 | 16 | 4.5 | 0.0094 | 0.0220 |
| RS16HT-800 | 8.0 | 15.0 | 8.0 | 100 | 16 | 4.2 | 0.0080 | 0.0200 |
| RS16HT-900 | 9.0 | 16.5 | 10.0 | 100 | 16 | 5.0 | 0.0074 | 0.0170 |
| RS16HT-1000 | 10.0 | 18.5 | 9.0 | 100 | 16 | 5.3 | 0.0062 | 0.0150 |
| RS16HT-1100 | 11.0 | 20.0 | 11.0 | 100 | 16 | 5.5 | 0.0055 | 0.0130 |
| RS16HT-1300 | 13.0 | 24.0 | 13.0 | 100 | 16 | 6.9 | 0.0041 | 0.0100 |
| RS16HT-1400 | 14.0 | 27.0 | 13.0 | 100 | 16 | 6.9 | 0.0030 | 0.0090 |
| RS16HT-1500 | 15.0 | 28.0 | 20.0 | 100 | 16 | 7.0 | 0.0032 | 0.0092 |

 I_H = Hold Current – Maximum current at which the device will not trip at 23°C still air.

 I_T = Trip Current – Minimum current at which the device will always trip at 23°C still air.

 V_{MAX} = Maximum voltage device can withstand without damage at it's rated current.

I_{MAX} = Maximum fault current device can withstand without damage at rated voltage (V max).

Pd = Maximum power dissipated from device when in the tripped state in 23°C still air environment.

 $\mathbf{R}_{\mathbf{MIN}}$ = Minimum device resistance at 23°C.

R1_{MAX} = Maximum device resistance at 23°C, 1 hour after tripping.

Note: All specifications subject to change without notice.

Rev C 09/2015 - Page: 1/4



www.optifuse.com

(619) 593-5050

Physical Specifications:

Lead Material: Tin plated copper, 24AWG, 20 AWG, 18 AWG. **Soldering Characteristics:** MIL-STD-202, method 208E.

Insulating Coating: Flame retardant epoxy, meet UL-94V-0 requirement.

RS16HT/RS30HT Product Dimensions (millimeters)

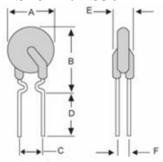


Figure 1
<u>Lead Size :24AWG</u> **Ф**0.51 mm Diameter

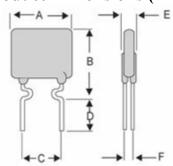


Figure 2 Lead Size :24AWG Ф0.51 mm Diameter

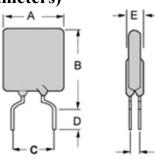


Figure 3 <u>Lead Size : 20AWG</u> Ф 0.81 mm Diameter

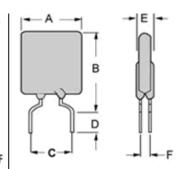


Figure 4 Lead Size : 18AWG Φ 1.00 mm Diameter

| | ' | | | | ı | | |
|-------------|--------|---------|---------|---------|---------|---------|---------|
| Part Number | Figure | A | В | C | D | E | F |
| | | Maximum | Maximum | Typical | Minimum | Maximum | Typical |
| RS30HT-050 | 1 | 7.4 | 12.7 | 5.1 | 7.6 | 3.0 | 1.2 |
| RS30HT-070 | 2 | 6.9 | 10.8 | 5.1 | 7.6 | 3.0 | 1.2 |
| RS30HT-100 | 1 | 9.7 | 13.6 | 5.1 | 7.6 | 3.0 | 1.2 |
| RS16HT-200 | 1 | 9.4 | 14.4 | 5.1 | 7.6 | 3.0 | 1.2 |
| RS16HT-300 | 3 | 8.8 | 13.8 | 5.1 | 7.6 | 3.0 | 1.2 |
| RS16HT-400 | 3 | 10.0 | 15.0 | 5.1 | 7.6 | 3.0 | 1.2 |
| RS16HT-450 | 3 | 10.4 | 15.6 | 5.1 | 7.6 | 3.0 | 1.2 |
| RS16HT-550 | 3 | 11.2 | 18.9 | 5.1 | 7.6 | 3.0 | 1.2 |
| RS16HT-600 | 3 | 11.2 | 21.0 | 5.1 | 7.6 | 3.0 | 1.2 |
| RS16HT-650 | 3 | 12.7 | 22.2 | 5.1 | 7.6 | 3.0 | 1.2 |
| RS16HT-700 | 3 | 14.0 | 21.9 | 5.1 | 7.6 | 3.0 | 1.2 |
| RS16HT-750 | 3 | 14.0 | 23.5 | 5.1 | 7.6 | 3.0 | 1.2 |
| RS16HT-800 | 3 | 16.5 | 22.5 | 5.1 | 7.6 | 3.0 | 1.2 |
| RS16HT-900 | 3 | 16.5 | 25.7 | 5.1 | 7.6 | 3.0 | 1.2 |
| RS16HT-1000 | 3 | 17.5 | 26.5 | 10.2 | 7.6 | 3.0 | 1.2 |
| RS16HT-1100 | 3 | 21.0 | 26.1 | 10.2 | 7.6 | 3.0 | 1.2 |
| RS16HT-1300 | 4 | 23.5 | 28.7 | 10.2 | 7.6 | 3.6 | 1.4 |
| RS16HT-1400 | 4 | 23.5 | 28.7 | 10.2 | 7.6 | 3.6 | 1.4 |
| RS16HT-1500 | 4 | 23.5 | 28.7 | 10.2 | 7.6 | 3.6 | 1.4 |

Note: All specifications subject to change without notice.

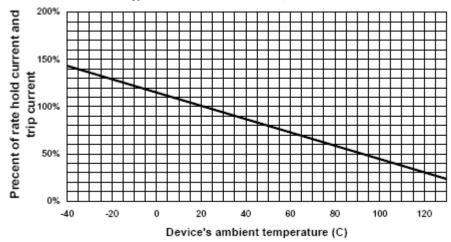
Rev C 09/2015 - Page: 2/4



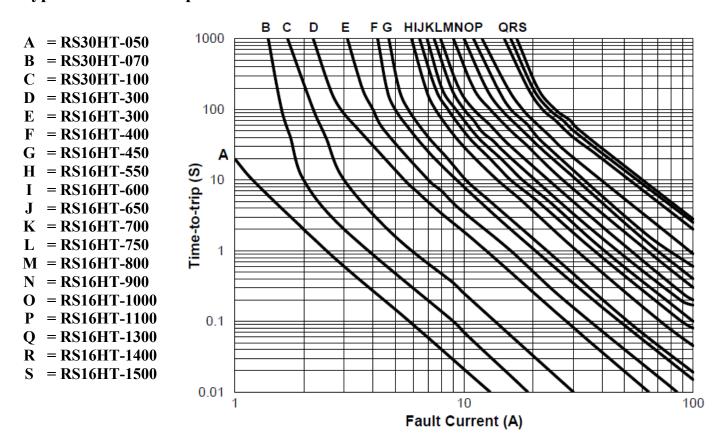
www.optifuse.com

(619) 593-5050

Thermal Derating Curve – RS16HT, RS30HT Series



Typical Time-To-Trip at 23°C



Note: All specifications subject to change without notice.

Rev C 09/2015 - Page: 3/4



www.optifuse.com

(619) 593-5050

Standard Package

| Part Number | Pcs/Bag | Reel/Tape |
|----------------|---------|-----------|
| RS30HT-050 | 500 | 2.5K |
| RS30HT-070 | 500 | 2.5K |
| RS30HT-100 | 500 | 2.5K |
| RS16HT-200 | 500 | 2.5K |
| RS16HT-300 | 500 | 2.5K |
| RS16HT-400 | 300 | 2.5K |
| RS16HT-450 | 300 | 1.5K |
| RS16HT-550 | 300 | 1.5K |
| RS16HT-600 | 200 | 1.5K |
| RS16HT-650 | 200 | |
| RS16HT-700 | 200 | |
| RS16HT-750 | 100 | |
| RS16HT-800 | 100 | |
| RS16HT-900 | 100 | |
| RS16HT-1000 | 100 | |
| RS16HT-1100 | 100 | |
| RS16HT-1300 | 100 | |
| RS16HT-1400 | 100 | |
| RS16HT-1500 | 100 | |

Warning:



⁻Operation beyond the specified maximum ratings or improper use may result in damage and possible electrical arcing and/or flame.

Note: All specifications subject to change without notice.

Rev C 09/2015 - Page: 4/4

⁻PPTC device are intended for occasional overcurrent protection. Application for repeated overcurrent condition and/or prolonged trip are not anticipated.

⁻Avoid contact of PPTC device with chemical solvent. Prolonged contact will damage the device performance.